

FACTSHEET As of 31 May 2024 **CGCC GUARANTEE PROGRESS**



www.cgcc.com.kh



(\$)

Guaranteed Account (GA)

Outstanding Guaranteed Amount

USD 90.43million Equi.



Guaranteed Loan (GL) **USD 191million Equi.**



NPL Ratio of Outstanding Guaranteed Amount

9.03%



Guarantee Progress in Previous Years

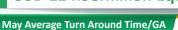
GL: USD 26.32mil 2024 GA: 313 May CPA: USD 0.30mil Equi.

GL: USD 72.02mil GA: 943 2023 CPA: USD 0.28mil Equi.

GL: USD 71.4mil 2022 CPA: USD 0mil Equi.

GL: USD 21.3mil GA: 194 2021 CPA: USD 0mil Equi.






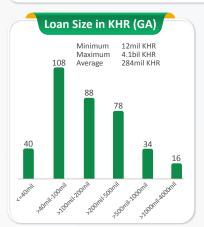
1.5 Days 0.5 Day CGCC & PFIs 2.5 Days 0.5 Day

Portfolio Guarantee Schemes (PGS)

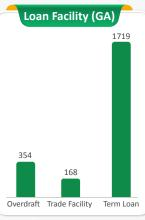
	Accumulative	Active/ Outstanding
Number of PGS Schemes	9	8
PGS Size	USD 54 million	USD 51 million
PFIs Participating in PGS	7 PFIs	7 PFIs
Guaranteed Accounts	292	210
Guaranteed Loans	USD 6.89 million	USD 5 million

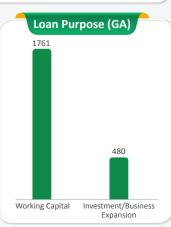
PAR by Business Activities (GA) Grocery & Beverage Agriculture Trading Construction & Material Gas Station & Mart Repairing Service & Spare Part Restaurant & Coffee Electronic Selling Clothes Handicraft Jewelry & Gold Vehicle Trading Utility Utility Healthcare Service Cosmetic Home Appliance Logistic & Storage Meat Sand/Gravel & Stone Digging Media & Advertising Furniture Baby Product Selling Plastic/Production

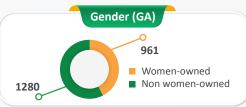




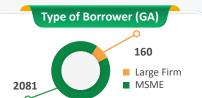












^{*}Exchange Rate: USD1 = KHR4,093 *IGS: Individual Guarantee Scheme

^{*}PGS: Portfolio Guarantee Scheme *CPA: Claim Payout Amount